
CARGOTEC



Q3 2012 Stockholm road show - 4 Dec 2012

CFO Eeva Sipilä



Strategy and structure





Cargotec's businesses

	Share of total sales in 1-9/12	Geographical split of sales in 1-9/12	Services share of sales in 1-9/12	Order to delivery lead time
Solutions for maritime transportation and offshore industries.	33%	EMEA 23% APAC 73% AMER 4%	16%	12-24 months
Ship-to-shore and container handling solutions for ports and terminals	42%	EMEA 42% APAC 22% AMER 36%	25%	6-9 months
Solutions for industrial and on-road load handling	25%	EMEA 55% APAC 13% AMER 32%	28%	2-4 months



Nov 2012

Cargotec's evolution

2008 2013-

Hiab

Kalmar

MacGregor

Building shared legal structure and regional footprint

Building shared support functions

Development of supply footprint

Industrial & Terminal

Marine

Centralised supply and sourcing organisation

Centralised services development

Common frontline organisation

Building one ERP

Marine

Terminals

Load Handling

Centralised support functions

Shared MAU's

Common frontline

Common ERP

Common processes

MacGregor

Kalmar

Hiab

Preparing listing of MacGregor

More independent businesses

Services integrated into businesses

New role for group functions



Separate listing of Marine in Asia

- A separate listing of Marine business area provides an opportunity to accelerate growth and value creation of the business
- The Board of Directors has decided to proceed with the preparations for a separate listing of Marine in Asia latest by second half of 2013 subject to market conditions
- Cargotec will retain a majority stake in the listed subsidiary





Marine core is in merchant ships, offshore offers attractive growth opportunities



Marine's business model – built-in flexibility

Concept focused on design, engineering and service **Design & After Sales** Sales & Manufacturing Installation **Engineering Service** Marketing **MacGregor MacGregor MacGregor MacGregor Outsourced** Outsourced Outsourced **Outsourced** Cash positive High flexibility Reasonable margins

Low fixed cost



Focus on core competencies

8

Terminals' strategy 2011–2015

 To make our customers businesses run more effectively and efficiently

- Objective is to be the leading and most efficient box moving company
- Focus on integrated automation solutions
 - Navis
 - Extensive R&D investment
- Improve competitiveness of product offering
- Grow services business

Product fit

Fleet performance

Product fit

Customer performance



The most comprehensive offering for Terminals



Equipment

Complete set of equipment for container and cargo handling tasks

Services

Global service network
Rebuilding and refurbishing
Service contracting
Terminal development

Systems & Automation

Terminal operating systems
Automated equipment
Process automation



Terminals' short term strategic actions

- Improve operational efficiency
 - Organisation with clear P&L responsibilities
 - Reduction of fixed cost
- Improve volume product competitiveness
 - Transfer of production from Lidhult to Poland
 - EMEA network integration
- Improve profitability of big projects
 - Increased project management competence
 - Rainbow-Cargotec joint venture in China for production
 - Development of way of working and tools
 - Tighter integration of sales and delivery





Load Handling's strategy 2011–2015

- Focus on customer needs
- Target is to be the leading on-road load handling supplier
- Profitability over sales growth
- Product differentiation
- Route to market
- Presence in mature markets with focused approach in China, Brazil and Russia





Load Handling's short term strategic actions

- Cost efficiency
 - Outsourcing
 - Sourcing footprint
 - Product cost improvement
 - Supply efficiency
 - Investment in Poland
- Frontline execution development
- Offering development





January-September financials





Highlights of Q3

- Order intake decreased 11% y-o-y to EUR 719 (811) million
- Sales grew 5% y-o-y to EUR 794 (753) million
- Operating profit margin was 4.9%
 - Focus on improving profitability, restructuring measures launched
- Cash flow from operations positive totalling EUR 34.2 (6.4) million
- New outlook guides for approximately 5% operating profit margin excluding non-recurring cost for 2012





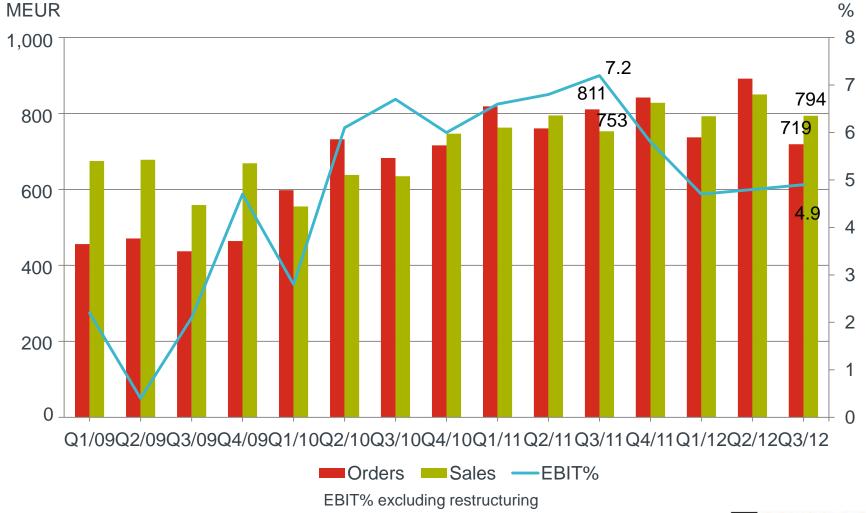
January-September key figures

	Q3 12	Q3 11	Change	Q1-Q3/12	Q1-Q3/11	Change	2011
Orders received, MEUR	719	811	-11%	2,348	2,391	-2%	3,233
Order book, MEUR	2,312	2,349	-2%	2,312	2,349	-2%	2,426
Sales, MEUR	794	753	5%	2,437	2,310	5%	3,139
Operating profit, MEUR*	39.0	54.4	-28%	117.7	159.1	-26%	207.0
Operating profit margin, %*	4.9	7.2		4.8	6.9		6.6
Cash flow from operations, MEUR	34.2	6.4		6.4	78.0		166.3
Interest-bearing net debt, MEUR	485	362		485	362		299
Earnings per share, EUR	0.41	0.58		1.31	1.86		2.42



^{*}excluding restructuring

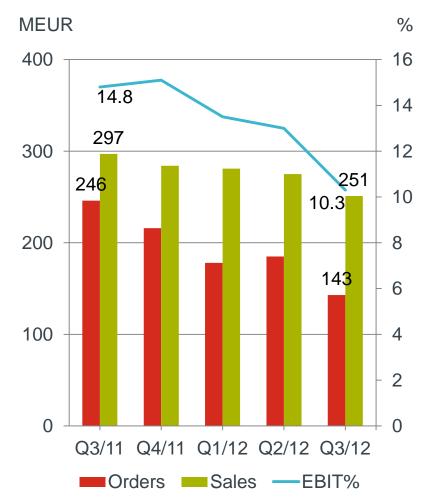
Performance development





Marine Q3 – challenging market environment

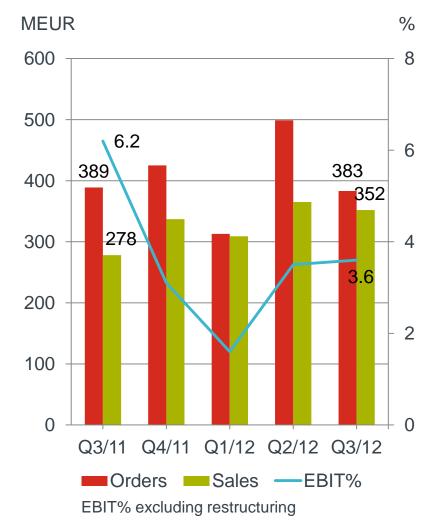
- Profitability at healthy level
- Low ship ordering reflected in demand for marine cargo handling equipment.
- Demand for marine cargo handling equipment for offshore support vessels remained healthy.
- Sales declined 16 percent from the comparison period.
- Delivery postponements over the year-end
- Services sales grew slightly





Terminals Q3 – two major port equipment orders from Australia

- Demand for large projects and automation solutions remained brisk.
- Orders at the level of the comparison period
- Sales grew 27% y-o-y.
- Profitability was 3.6%
 - Cost overruns on large deliveries
 - Low relative share of services
 - Investment in port automation technology
- Focus on profitability and project execution



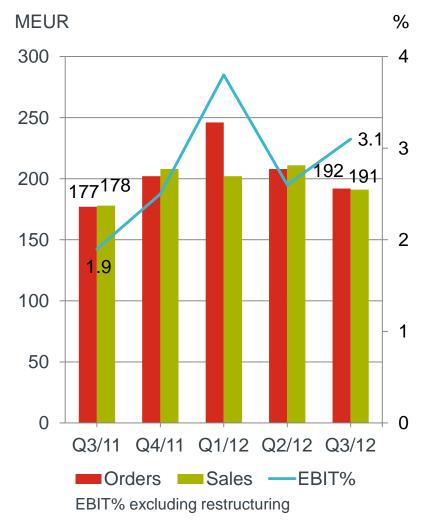


Load Handling Q3 – profitability rebounded from Q2

- Demand for load handling equipment in Europe weakened following the general economic uncertainty, and remained strong in the US.
- Orders grew 8% y-o-y.
- Sales grew 7% y-o-y.
- Profitability was 3.1% rebounding from Q2 as expected.

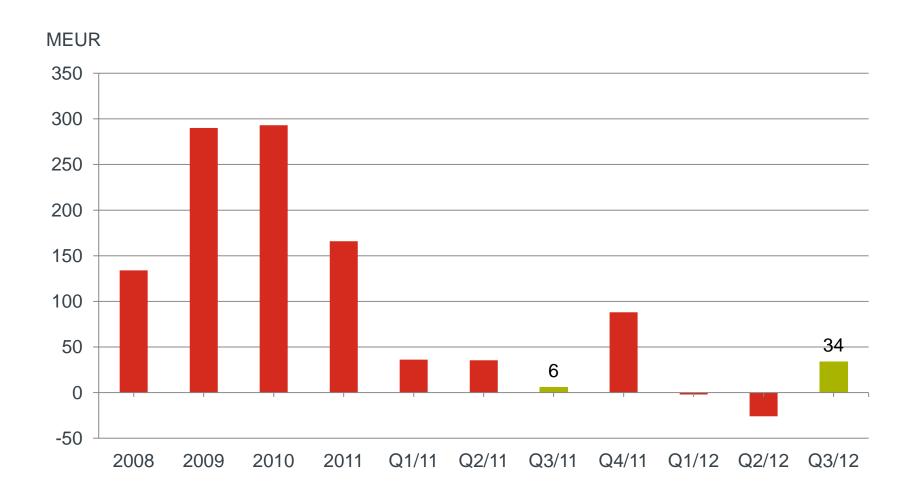
20

Focus on profitability



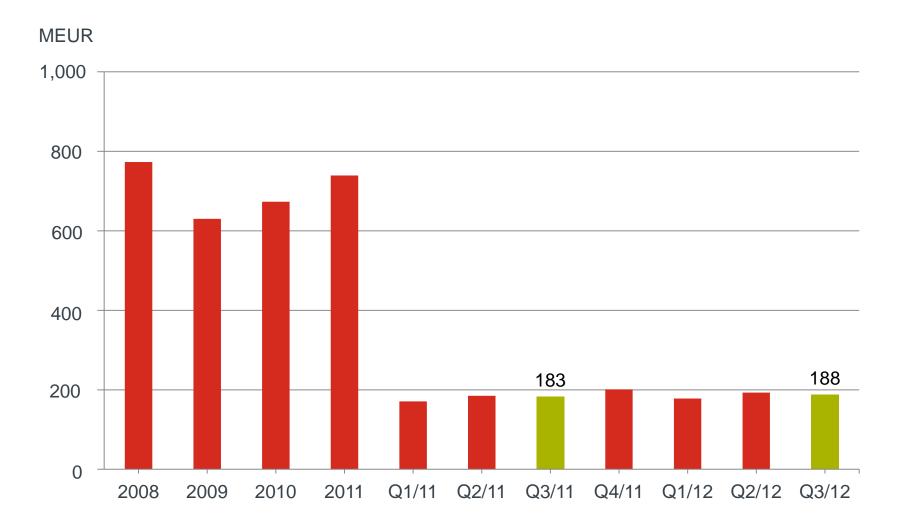


Cash flow from operations positive





Services sales grew 3% y-o-y

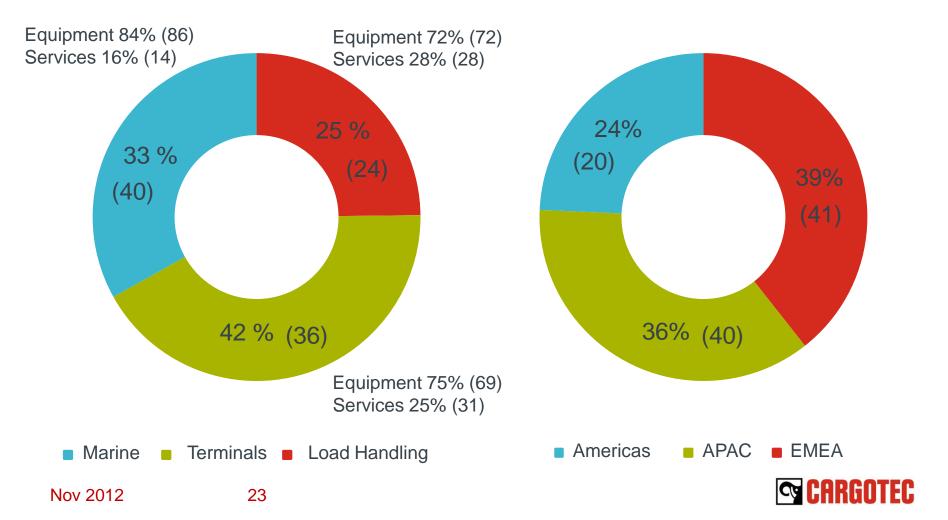




Balanced geographical split in sales

Sales by reporting segment 1-9/2012, %

Sales by geographical segment 1-9/2012, %



Cargotec's ongoing actions


- Interim President and CEO
- New more business-focused structure
- Employee cooperation negotiations
 - Could result in a reduction of around 245 man-years globally
- Centralisation of reachstacker and empty container handler production from Lidhult, Sweden, to Stargard Szczecinski, Poland
 - Could result in a reduction of around 130 employees
- Adjusting capacity to demand and restructuring operations in Hudiksvall, Sweden
 - Could result in a reduction of around 150 employees
- Business areas will be named after their industry leading brand names MacGregor, Kalmar and Hiab






Outlook

- Cargotec's operating profit margin for 2012 is expected to be approximately 5 percent excluding non-recurring costs.
- Sales are expected to grow from 2011.



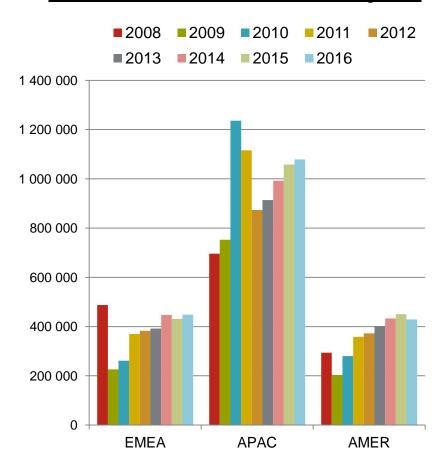
Appendices





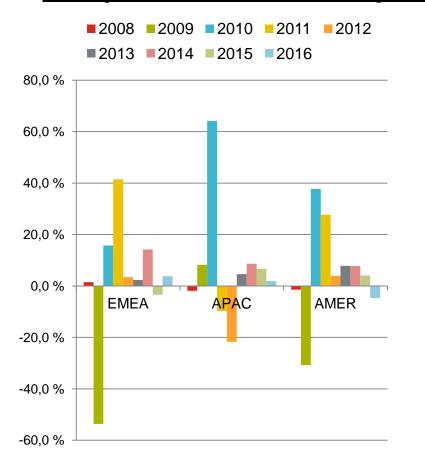
Macro indicator trends

Truck sales GVW over 15 ton - regions

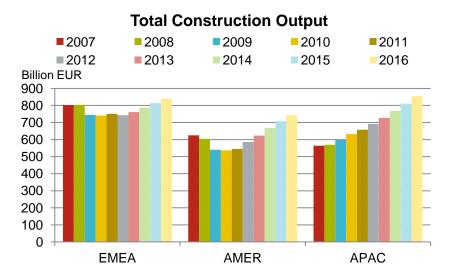


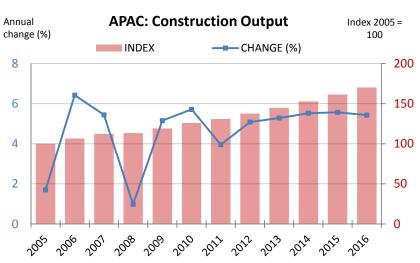
Source: IHS Global Insight Q3/2012

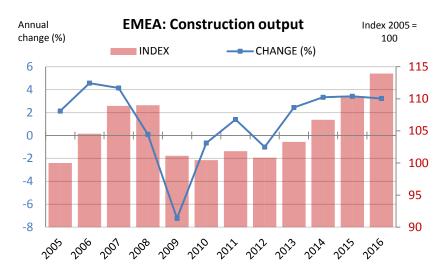
Sales growth GVW over 15 ton - regions

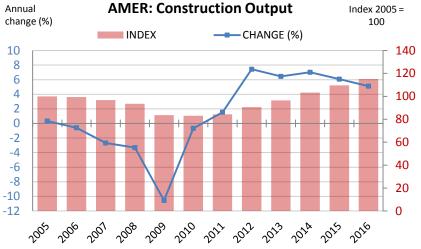


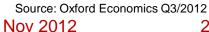
Macro indicator trends





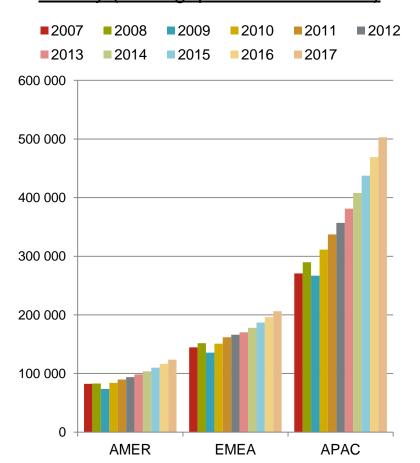




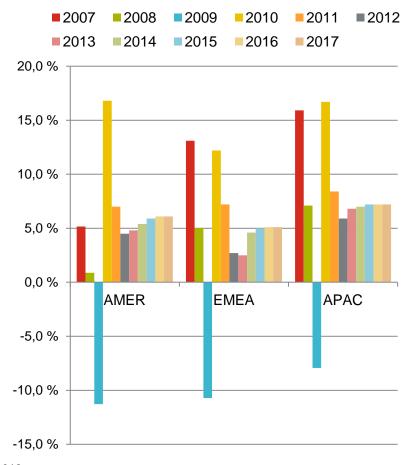


Macro indicator trends

Drewry (Throughput '000 TEU units)



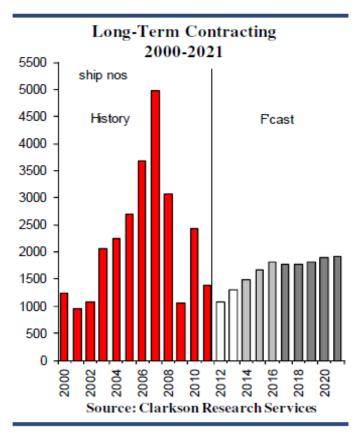
Drewry (Throughput TEU % change)



Source: Drewry Global Container Terminal Operators, Annual Report 2012

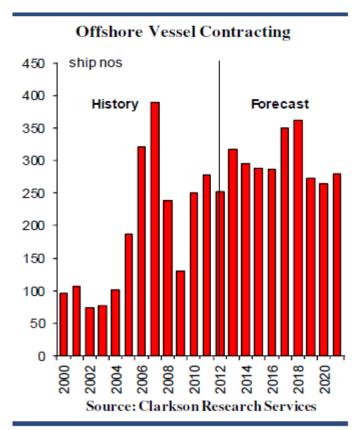


Ship contracting forecast



Long-Term Newbuilding Requirement, No.

30

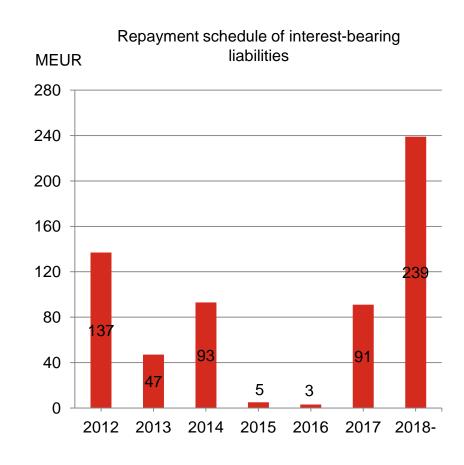


Offshore Vessel Contracting

Source: Clarkson Shipbuilding forecast 9/2012

Low gearing and strong liquidity 30 Sep 2012

- Gearing 38.8%
- Net debt MEUR 485
- Liquidity MEUR 426
 - Cash and cash equivalentsMEUR 126
 - Unused and committed longterm revolving credit facility of MEUR 300
- → Cargotec is well prepared financially for the coming years





Hiab offering









Loader cranes

Truck-mounted forklifts

Demountables









Tail lifts

Forestry cranes

Stiff boom cranes

Services



Key competition with Hiab offering

	Knuckle-boom Cranes	Stiff boom Cranes	Demountables	Tail Lifts	Truck-mounted Forklifts	Forestry Cranes
• Hiab	Χ	X	Χ	Χ	Χ	Χ
 Palfinger 	Χ	Χ	Χ	Χ	X	Χ
 Hyva 	Χ		Χ	Χ		
 Fassi 	Χ					Χ
• Effer	Χ					
HMF	Χ					
• Unic		Χ				
 Tadano 		Χ				
 National 		Χ				
 Meiller 			X			
• VDL			Χ			
 Stellar 	Χ		Χ			
 Shimaywa 			Χ	X		
 D'Hollandia 				Χ		
• Bär				X		
 Dautel 				X		
 Anteo 				Χ		
 Maxon 				X		
 Tommy Gate 				X		
 Manitou 					X	
 Terberg Kinglifte 	r				X	
 Chrisman 					X	
 Donkey 					X	
 Kesla 						Χ
 Prentice 						X

Kalmar offering







Reachstackers



Terminal tractors



Forklift trucks



Ship-to-Shore cranes



RTGs, RMGs



Spreaders



Services



Key competition with Kalmar offering

		Ship-to- shore cranes	ASC carriers	RTG/RMG cranes	Straddle/ Shuttle carriers	Reach stackers	Fork lift trucks	Terminal tractors. AGVs	Spreaders	Mobile harbour cranes	Services
•	Kalmar	X	X	X	X	X	X	X	X		X
•	ZPMC	X	X	X	X	, A	X	A	X		X
•	Konecranes	X	X	X	X	Χ	Χ		X		Χ
•	Terex/Gottwald		X	X	X	X	X			Χ	X
•	Sany	X		X		X	X		X		
•	Liebherr	Χ		X	Χ	Χ				Χ	
•	Mitsubishi	Χ		Χ	Χ		Χ				
•	Mitsui	Х		X					Χ		
•	Kunz		Χ	X							
•	TCM			Χ	Χ	Χ	Χ				
•	CVS				Χ	Χ	Χ	X	Χ		
•	Hyster Heavy					X	Χ				
•	Taylor					Χ	Χ				
•	Linde Heavy					Χ	Χ				
•	Zoomlion					Χ					
•	Tomac					Χ	Χ				
•	Toyota						Χ				
•	Sinotruk							X			
•	Capacity							Χ			
•	Terberg							X			
•	Mafi							Χ			
•	Stinis								X		
•	RAM								Χ		

MacGregor offering









Hatch covers

Ship cranes

Offshore deck equipment

Securing









RoRo

Link spans

Bulk loaders

Services



Key competition with MacGregor offering

	Hatch covers	Deck cranes	Lashing equipment	RoRo equipment	Self unloaders	Offshore ALH	Offshore winches	Services
MacGregor	Χ	Χ	X	Χ	Χ	Χ	X	Χ
• TTS	Χ	X		Х		X	Х	Х
SMS (ex Seohae)	Χ			Χ				(X)
 Iknow (ex Tsuji) 	Χ	Χ		X				(X)
Kyoritsu	Χ			Χ				
 Nakata 	Χ			X				
• IHI		X						
 Coops & Nieborg 	Χ							
 Macor 	Χ			X		Χ		(X)
 Navalimpianti 	(X)			X		(X)		
 Liebherr 		Χ				X		Х
 Oriental Precision 		Χ				X		
 Huisman 		Χ				X	Χ	
• MHI		Х						
 German Lashing 			X					Χ
• SEC			Χ					Х
• Taiyo			Χ				Χ	
 National Oilwell Varco 						Х	X	Х
Rolls Royce						Χ	Χ	X
Aker Solutions (Pusnes))						Х	
Hatlapa							X	(X)
EMS-Tech					X			
Seabulk					X			
 Oshima Nov 2012 	X 3	37			Χ		CA CA	RGOTEC

CARGOTEC