

Navis: Positioned for Further Growth

Benoit de la Tour, President, Navis and Kalmar Software Andy Barrons, Chief Strategy Officer, Navis



Agenda



Navis overview

- Team/Offices
- Terminal & Carrier Solutions
- Terminal Solutions
- Carrier Solutions

Navis Strategy

- Supply Chain Complexity
- Industry Trends
- Navis Digitalization Strategy
- XVELA

Vision and Summary

• Q&A



Leadership Team





Benoit de la Tour President of Navis, Head of Kalmar Software



Rob Dillon Chief Financial Officer

Rai

Chief

Officer

Gupta

Technology



Andy
Barrons
Chief Strategy
Officer



Bruce
Jacquemard
Chief
Customer
Officer



Scott
Peoples
Chief Products
Officer



BUSINESS REVENUES

SOFTWARE



nav์เร



REGIONAL GENERAL MANAGERS

Suni

Lobo

Officer

Chief People



Chuck Schneider VP & General Manager, Americas



Guenter Schmidmeir VP & General Manager, EMEA



Mark Welles VP & General Manager, APAC

2016

Navis Operations: 602 professionals close to customers





Navis Terminal & Carrier Solutions

navis

Capture all billable events for accurate and timely billing

Planning & Execution: plan and execute all moves across terminal/ Increases throughput and lowers cost

Analytics for better operational decision making

Optimize container yard moves, save cost and reduce moves

Automate & improve truck turn times

Optimize vessel load and discharge across cranes

Track vessel operational performance and environmental compliance

Optimize vessel stowage planning

Ensure seaworthy loading of vessels

Optimize rail load and discharge processes

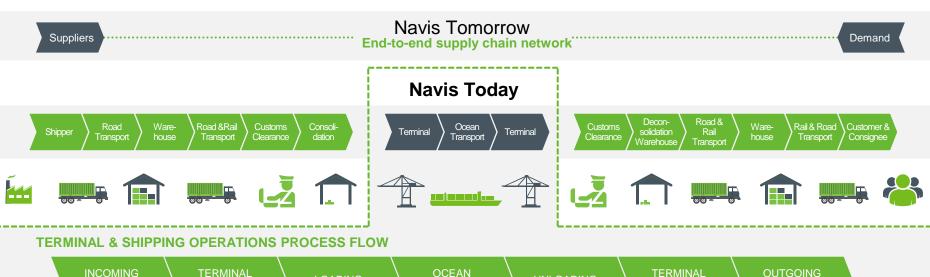
Walmart :

Optimize vehicle routing and costs

Comparative Fit with Software Strategy



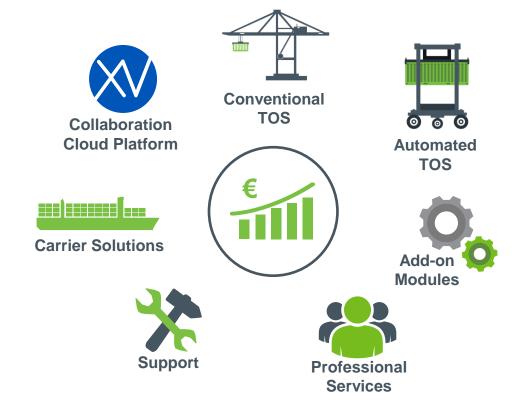
END-TO-END VALUE CHAIN



INCOMING CONTAINERS	TERMINAL STORAGE	LOADING	OCEAN TRANSPORT	UNLOADING	TERMINAL STORAGE	OUTGOING CONTAINERS
Container arrives by road/rail transportation and is registered at the terminal	Container is sorted and stacked at the yard	Container is unstacked from yard and stowed on ship	Vessel pilots out of the port, sails across ocean, and pilots into destination port	Unloaded from ship onto quay crane. Containers move into trans-shipment or import/export storage	Containers sorted and stacked in the yard	Containers loaded onto rail/road transport

Drivers of Revenue Growth





Changing Revenue Model



Revenue Model Today







Revenue Model Tomorrow



Recurring Revenue Model



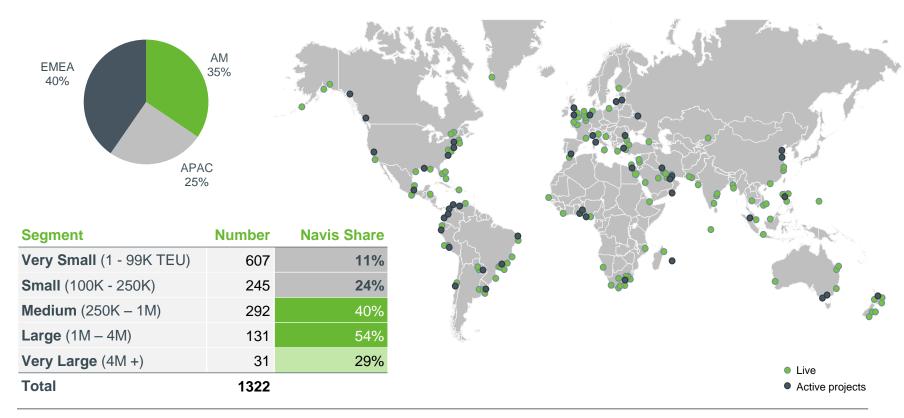


Transaction Fees
Per Container Move

Navis Market Share Growing



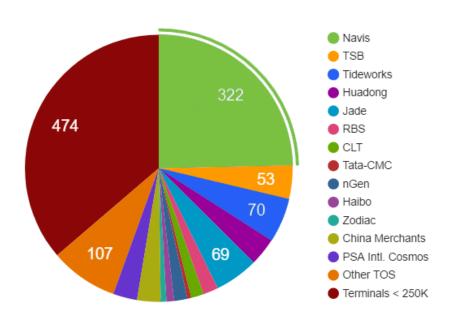
322 Customers globally



The Global Leader In Terminal Operating Systems



Terminal Operating Systems Market



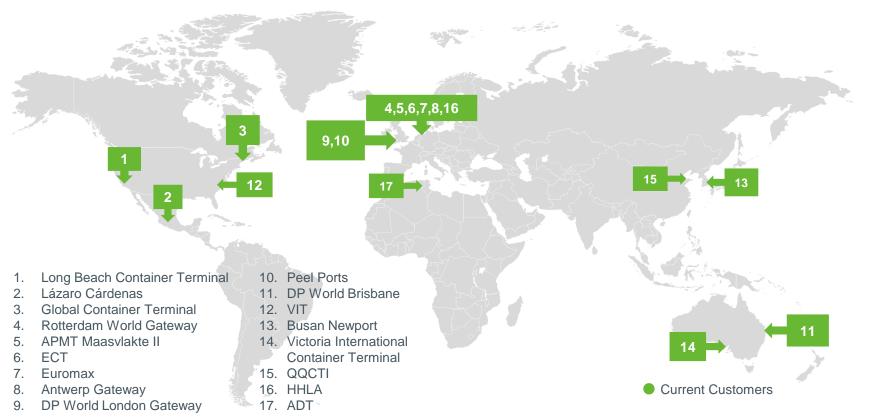
Navis Share

- >30% of World Throughput is handled by terminals using Navis TOS
- 50% share of the Packaged TOS Solutions
- #1 Packaged TOS for Automated Terminals
- 1000+ customer users in Navis community

Source: Navis Primary Research

Customers Using Automated TOS





Our Customers

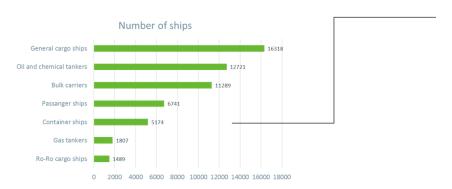




Stowage Planning: Top 20 Ocean Carrier Penetration







Stowage Planning

- Market leader in Stowage Planning solutions used by 12 of top 20 shipping line brands
- Developing automated stowage planning solution
- Connected to XVELA collaboration platform

Bluetracker Fleet Management

- Enables carriers and vessel owners to monitor operational performance
- Compliance solution for upcoming EU/IMO environmental regulations

On Board Loading Computers: Ocean Carriers



(TEU M's)





navis







We are... investing massively, in the digital and technology side

—Soren Skou, CEO, Maersk Transport & Logistics







...we must remove mind boggling inefficiencies

-Rolf Habben Jansen, CEO, Hapag Lloyd







...carriers need to invest in visibility

—Dr. Frank Appel, CEO, Deutsche Post DHL

What leaders have to say





What industry insiders have to say





As ships get larger, and they continue to show that level of unreliability, it creates an enormous strain on the whole system. This extends all the way to retailers, who cannot rely on the industry to keep their shelves stocked appropriately. The net result is an inefficient operation.

—Rich Ceci, SVP of Technology and Products, Port of Virginia

What industry insiders have to say





Any technology that can free this industry from its horrible reliance on EDI, with its armies of people scrubbing bad data, with its missing data, and untimely data, will be useful. Even more important is a new mindset that leads to change.

-Ron Widdows, Chairman, World Shipping Council

What industry insiders have to say





Everyone benefits from collaboration and data sharing. It starts with the customers and moves to the carriers, then the terminal operators, vendors, freight systems, truck companies, and keeps going down the line. There will be no losers, only winners when the industry comes to terms with the need for collaboration.


—Ron Andreas Mrozek, Sr. Manager Global Marine Operations, Hamburg Sud

What we can't control... SHIPPING











Demand

Consolidation

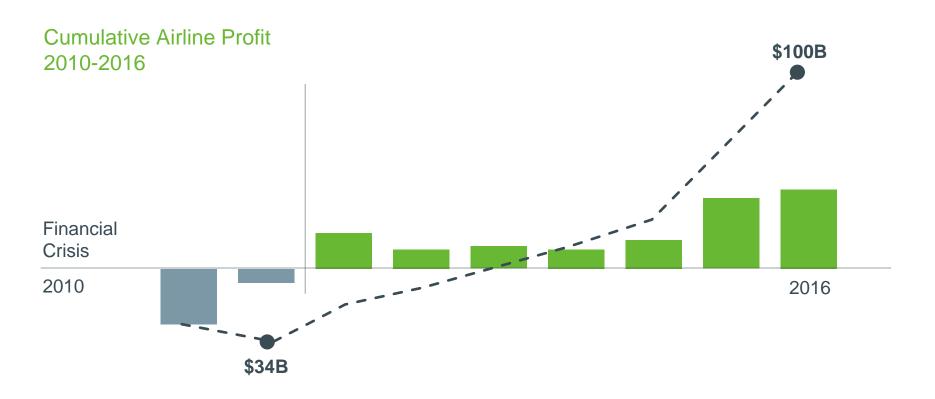


- - Stowage planning
 - Berth window planning

- Inefficient houskeeping Sailing Performance of waste and inefficiency
 - Visibility to container location
 - Container and Equipment Management


The airline industry





Navis digitalization strategy









Closer look at XVELA

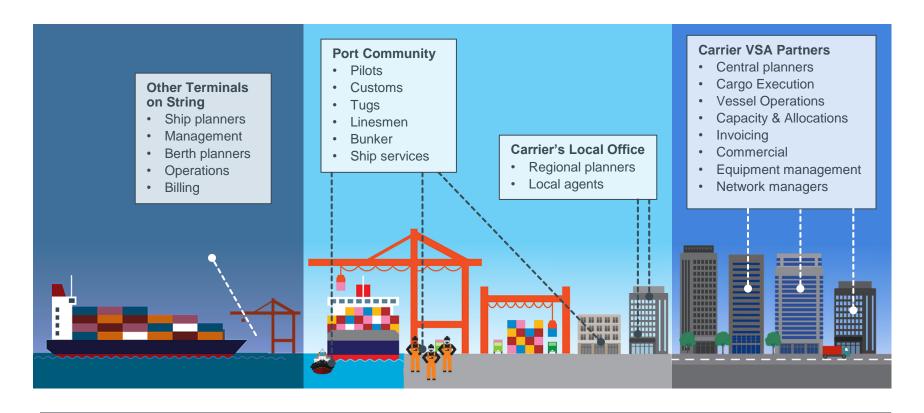
The players: Who's talking?





The players: Who's talking?





How we communicate today



ISSUES:

- Multiple modes of communication (EDI, email, phone calls, paper plans) with no recorded history of changes or context for changes
- High risk of human error and messages falling through the cracks
- High administrative costs & effort, particularly with maintenance of complex alliances
- Significant impact on effectiveness and efficiency of operations



Disparate data sources



ISSUES:

- Multiple systems without real time communication, rudimentary EDI
- Lack of data standardization or poorly implemented standards
- Different view of the world Ship Files, Terminal Data, Load lists, Hazard details, etc.
- Outdated requirements e.g. port-based planning vs. terminal-based planning



How XVELA changes the game



What we're NOT doing:

- Changing your existing tools
- Changing the essential processes of the ocean supply chain
- Changing the players, roles or responsibilities



We're not really changing anything...

We're just changing everything.



Shared visibility & collaboration tools



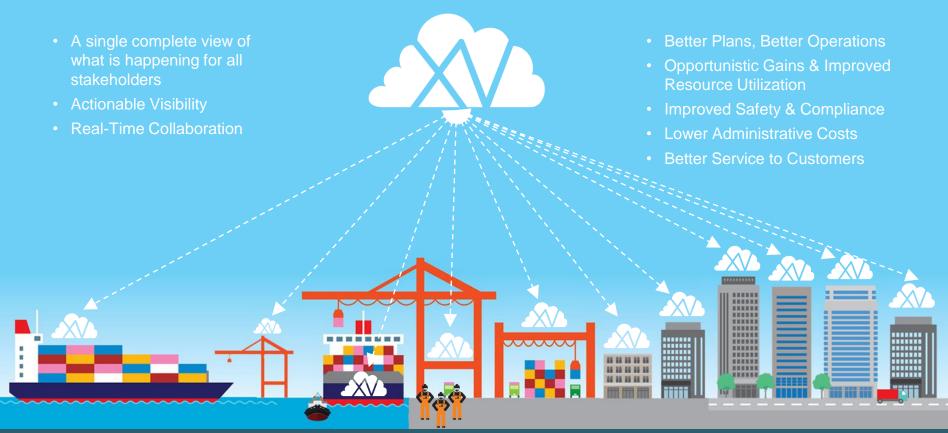
- Available
- Scalable
- Secure
- Continuous Delivery





How XVELA changes the game







MAKING GLOBAL TRADE SMARTER, SAFER AND

More sustainable for everyone

Summary





Solid Existing
Business



Expanding Software Strategy



Possibilities for Strong Growth



Q&A

Thank you.





LINKEDIN linkedin.com/company/navis



FACEBOOK facebook.com/naviscargo



@naviscarg